

# **MACHINE VISION**

VISION SYSTEMS = VISION SENSORS = DEEP LEARNING = VISION SOFTWARE



# THE GLOBAL LEADER In machine vision and industrial barcode reading

## Cognex,<sup>®</sup> the leading supplier of machine vision and industrial barcode reading solutions.

With over 2.3 million systems installed in facilities around the world and over thirty nine years of experience, Cognex is focused on industrial machine vision and image-based barcode reading technology. Deployed by the world's top manufacturers, suppliers and machine builders, Cognex products ensure that manufactured items meet the stringent quality requirements of each industry.

Cognex solutions help customers improve manufacturing quality and performance by eliminating defects, verifying assembly and tracking information at every stage of the production process. Smarter automation using Cognex vision and barcode reading systems means fewer production errors, which equates to lower manufacturing costs and higher customer satisfaction. With the widest range of solutions and largest network of global vision experts, Cognex is the best choice to help you **Build Your Vision.™** 





CHANNEL PARTNERS

GLOBAL OFFICES IN 20+ COUNTRIES 2,300,000+ SYSTEMS SHIPPED



# OPTIMIZE QUALITY, MINIMIZE WASTE, MAXIMIZE THROUGHPUT

Tens of thousands of applications worldwide inspect billions of products each day, many products that simply could not be manufactured without machine vision technology. Whether verifying the fill levels of soda bottles traveling on a conveyor, reading oil-stained codes on automotive parts or positioning touch screens on smartphones to micron-level accuracy, machine vision technology performs highly-detailed tasks on high-speed production lines.

4DRTDD

TOO


Cognex comprehensive line of vision sensors and 2D and 3D vision systems all use machine vision technology to perform inspections but are engineered for			
different tasks.	<b>Vision Sensors</b>	2D Vision	<b>3D Vision</b>
Presence/Absence	$\checkmark$	$\checkmark$	$\checkmark$
Q Defect Detection	$\checkmark$	$\checkmark$	$\checkmark$
Q Assembly Verification	$\checkmark$	$\checkmark$	$\checkmark$
Gauge/Measure	$\checkmark$	$\checkmark$	$\checkmark$
Q Cosmetic Inspection		$\checkmark$	$\checkmark$
Guide/Align		$\checkmark$	$\checkmark$
OCR/OCV	$\checkmark$	$\checkmark$	$\checkmark$
Code Reading		$\checkmark$	

# INDUSTRY-LEADING VISION TECHNOLOGY



#### **Deep Learning**

Deep learning technology uses neural networks that mimic human intelligence to distinguish anomalies, locate deformed parts, and read challenging characters while tolerating natural variations in complex patterns. Deep learning complements traditional machine vision approaches, which struggle to appreciate variability and deviation between visually similar parts. In factory automation, Cognex Deep Learning can now perform judgmentbased part location, inspection, classification, and character recognition more effectively than humans or traditional machine vision solutions.



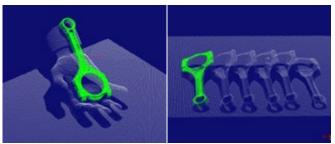


### **Industry Leading Object Location**

PatMax RedLine<sup>™</sup> is an accurate, highly repeatable tool that locates trained patterns no matter the size, rotation, or location of the target part. It is ideal for industries and applications that require large fields of view, high accuracy, large angle and scale tolerances, and multiple targets.

**PatMax® 3D** is an accurate 3D vision tool that locates trained patterns based on its 3D geometry under 6 degrees of freedom (X, Y, Z, Rx, Ry, Rz). It finds 3D objects within a 3D point cloud image and is ideal for locating and identifying objects which are tilted, stacked or not properly seated with a fixture.








#### **Advanced Image Formation Technology**

**HDR+** is a patent-pending technology that delivers a high-contrast, uniform image in a single acquisition for multi-point inspections of parts with

varying depths of field and lighting conditions.

SurfaceFX<sup>™</sup> uses lighting and software algorithms to remove noise and clutter from the surface background and isolate features and defects that are recessed or embossed on parts. It highlights surface defects such as chips, wrinkles, punctures, stamped text, and codes so other vision tools can perform their tasks.








#### **High-Performance 3D Vision**

Patent-pending 3D LightBurst technology acquires high-resolution 3D images at an unparalleled speed. It delivers a full field-of-view 3D image as fast as 200 milliseconds, allowing higher throughput and shorter cycle times for time-critical in-line applications.





#### **Code Reading**

**2DMax® with PowerGrid®** is a breakthrough algorithm and technology designed to read 2D codes with significant damage to or complete elimination of a code's finder or clocking pattern, or quiet zone.

**1DMax<sup>®</sup> with Hotbars<sup>®</sup>** is an algorithm and technology optimized for omnidirectional 1D barcode reading, decoding up to 10X the speed of a conventional barcode reader.

**OCRMax**<sup>™</sup>, a font-trainable Optical Character Recognition and Verification (OCR and OCV) tool, has set industry records for ease of use, read rates and speed in complex images. This powerful algorithm prevents misreads, handles process variations, and provides easy font management.





Cognex Deep Learning solutions learn to spot patterns and anomalies from reference image examples, which automates and scales complex inspection applications that until now still required human inspectors.

#### In-Sight D900 Vision System with In-Sight ViDi


In-Sight<sup>®</sup> ViDi<sup>™</sup> deep learning applications are deployed on the In-Sight D900 smart camera without the need for a PC, making deep learning technology accessible to non-programmers. It uses the familiar and easy-to-use In-Sight software platform which simplifies application development and factory integration.

¢,





See pages 14-15 for specifications.



95.1 mm

89.9 mm




### VisionPro ViDi

A best-in-class, deep learning-based image analysis software library for complex and human-like inspection applications in the same environment as machine vision tools. This novel approach solves complex applications that are too difficult or time-consuming for traditional machine vision systems. It finds unpredictable defects while tolerating normal part and lighting variations.


## **DEEP LEARNING TOOLS**


Cognex Deep Learning tools solve complex manufacturing applications that are too difficult or time consuming for rule-based machine vision systems, and too fast for reliable, consistent results with human visual inspection.



#### Feature Location and Assembly Verification


**Defect Detection** 






#### **Complex OCR**





#### Classification



# **2D VISION SYSTEMS**

Cognex In-Sight 2D vision systems are unmatched in their ability to inspect, identify, and align parts. These selfcontained, industrial-grade vision systems combine a library of advanced vision tools with high-speed image acquisition and processing. A wide range of models, including line scan and color systems, meet most price and performance requirements.



### In-Sight 7000 Series

Combines modular integrated lighting and optics for optimal image formation with powerful vision tools and ease of use in a compact footprint for fast, accurate inspections on space-constrained production lines.






¢≎\_

Autofocus





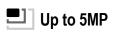




## In-Sight 8000 Series

Ultra-compact, standalone vision systems deliver industry-leading vision tool performance at PC speeds, all in the micro form factor of a typical GigE Vision camera.

#### RESOLUTION





FEATURES



8

#### In-Sight 9000 Series

Rugged, ultra-high-resolution standalone vision systems equipped with a full suite of In-Sight vision tools solve high accuracy part location, measurement, and inspection applications. Line scan and area scan image acquisition options are available for imaging large continuously moving or stationary objects.

50 mm

98 mm

53.4 mm

RESOLUTION

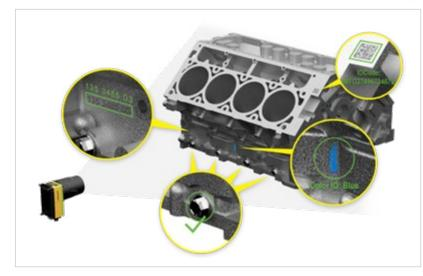


Area Scan: Up to 12MP Line Scan: Up to 32MP



#### In-Sight 9912 Area Scan

Standalone, ultra-high-resolution 12MP, vision system acquires and processes exceptionally detailed images for high accuracy part location, measurement, and inspection over a large area—even when mounted at longer distances.



#### In-Sight 9902 Line Scan

Self-contained vision systems ideal for detailed inspections of large, cylindrical, or continuously moving objects. 1K and 2K modes deliver high-resolution images that can used to detect even the smallest features and defects.



# VISION SENSORS

Vision sensors perform simple pass/fail applications that help ensure products and packaging manufactured on an automated production line are error-free and meet stringent quality standards. Cognex vision sensors provide highly reliable inspections thanks to powerful vision tools, integrated lighting, modularity, and an easy-to-use setup environment.


### In-Sight 2000 Series

Ideal for solving error-proofing applications, these vision sensors set new standards for value, ease of use, and flexibility and can adapt to virtually any production line environment.

#### In-Sight 2000 Mini

All the power of the In-Sight 2000 vision sensor in an ultra-compact form factor allows users to deploy vision sensors in machines or production lines with limited mounting space.






52 mm

60 mm



Up to 92 mm





# IN-SIGHT 2D VISION SOFTWARE

#### **In-Sight Explorer**

All In-Sight 2D products, from vision sensors to vision systems, are configured with the powerful, yet intuitive In-Sight Explorer software. The easy-to-use interface walks you step by step through the setup process and provides the power and flexibility of the vision spreadsheet for more difficult applications. In-Sight Explorer also offers the widest range of built-in communication protocols that interface directly to any PLC, robot, or HMI on the factory network.



#### EasyBuilder

The EasyBuilder configuration environment guides users through a step-by-step setup process allowing both novice and experienced operators to configure vision applications quickly and easily on vision sensors and vision systems.

#### Spreadsheet

Access to the spreadsheet provides ultimate application development flexibility without programming.

### Easy-to-deploy HMI

Cognex In-Sight sensors and systems offer multiple runtime visualization options, including VisionView — available as a ready-to-deploy LCD touch panel and as a PC application — and a platform independent Web HMI that runs in any internet browser. Both VisionView and the Web HMI allow users to view inspection images and results and to modify setup parameters.




## **2D VISION APPLICATIONS**

#### Automotive



Food & Beverage



Electronics



Pharmaceutical

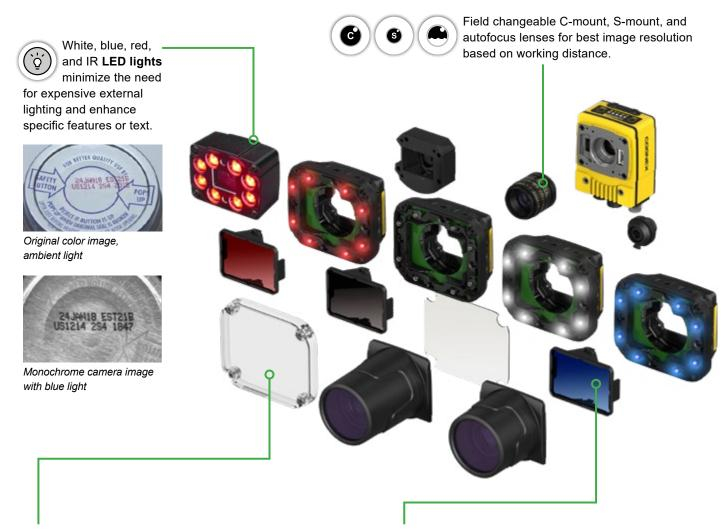






# MODULAR DESIGN For maximum flexibility

When it comes to factory automation, one size rarely fits all. That's why many In-Sight vision systems and vision sensors are designed with modular lights, lenses, and filters. These field-changeable and user-configurable options provide users with ultimate flexibility to customize the system for their specific application and easily adjust as needs change.



**Polarizers** reduce glare or hot spots and enhance contrast so entire objects can be recognized.




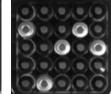
No filter specular glare

With a linear polarizer

**Color filters** create contrast to lighten or darken features of the object.







Original color image No filter

Blue Bandpass Filter

## **2D VISION SENSORS AND VISION SYSTEMS SPECIFICATIONS**

	2000 Series	5705 Series	7000 Series	8000 Series	9000 Series	D900 Series
Image						
Imager Type	Monochrome/Color Area Scan	Monochrome/Color Area Scan	Monochrome/Color Area Scan	Monochrome/Color Area Scan	Monochrome/Color Area Scan, Monochrome line scan	Monochrome/Color Area Scan
Resolution	Up to 1.2MP (1280 x 960)	5MP (2448 x 2048)	Up to 5MP (2448 x 2048)	Up to 5MP (2592 x 1944)	12MP (4096 x 3000), 32MP (2048 x up to 16,384 lines) for line scan	Up to 5MP (2592 x 1944)
Acquisition Speed (Max)	75 fps	16 fps	Up to 217 fps	Up to 217 fps	Up to 14 fps, 66K lines per second for line scan	Up to 51 fps
Options						
Lenses	S-Mount, Autofocus	C-Mount	C-Mount, S-Mount, Autofocus	C-Mount	C-Mount	C-Mount, S-Mount, Autofocus
Lighting	Integrated	N/A	Integrated, External light via light control connector	N/A	External light via light control connector (area scan only)	Integrated, External lights via light control connector
Network	ing					
Speed			Gigabit Ethernet (1	0/100/1000 Mbps)		
General Protocols	TCP/IP, UDP, FTP, Telnet, RS-232C		TCP/IP, UDP, FTP, S	SFTP, Telnet, SMTP		TCP/IP, FTP
Industrial Protocols	OPC UA, EtherNet/IP with AOP, PROFINET Class B, iQSS, Modbus TCP, SLMP/ SLMP Scanner, CC- Link IE Field Basic	OPC UA, EtherNet/IP with AOP, PROFINET Class B, iQSS, Modbus TCP, SLMP/SLMP Scanner, CC-Link IE Field Basic, IEEE 1588 (CIP Sync) S		OPC UA, EtherNet/IP with AOP, PROFINET Class B, iQSS, Modbus TCP, SLMP/ SLMP Scanner, CC- Link IE Field Basic	OPC UA, EtherNet/IP with AOP, PROFINET Class B, iQSS, Modbus TCP, SLMP/ SLMP Scanner, CC-Link IE Field Basic, IEEE 1588 (CIP Sync)	Ethernet/IP with AOP, Profinet Class A, Profinet Class B
<b>7</b> I/O					'	'
Trigger input	1	1	1	1	1	1
General purpose input	1		2		2	1
General purpose output	4	2	2	2	2	2
<b>Bi-Directional</b>			2		2 (area scan only)	2
Encoder					2 (line scan only)	
Expansion I/O	CIO-1400	CIO-1400, CIO-Micro	CIO-1400, CIO-Micro	CIO-Micro	CIO-1400, CIO-Micro	
Serial			RS-232C			

	2000 Series	5705 Series	7000 Series	8000 Series	9000 Series	D900 Series
🗴 Mechan	ical					
Length	In-line: 92 mm (3.61 in), Right-angle: 61 mm (2.42 in)	124.1 mm (4.88 in)	90.1 mm (3.54 in)	75.1 mm (2.95 in)	121.0 mm (4.77 in)	121.0 mm (4.77 in)
Width	60 mm (2.38 in)	61.4 mm (2.42 in)	60.5 mm (2.38 in)	31.2 mm (1.23 in)	60.5 mm (2.38 in)	60.5 mm (2.38 in)
Depth	52 mm (2.05 in)	52 mm (2.05 in)	Up to 2MP: 35.7 mm (141 in), 5MP: 49.4 mm (1.94 in)	31.0 mm (1.22 in)	53.4 mm (2.10 in)	53.4 mm (2.10 in)
Protection	IP65	IP67	IP67	IP40	IP67	IP67
S Vision T	ools					
Deep Learning						$\checkmark$
Pattern Matching	~		🗸 Avail	able PatMax and PatMa	RedLine	
Blob	$\checkmark$	$\checkmark$	$\checkmark$	$\checkmark$	$\checkmark$	$\checkmark$
Edge	$\checkmark$	$\checkmark$	$\checkmark$	$\checkmark$	$\checkmark$	$\checkmark$
Measurement	$\checkmark$	$\checkmark$	$\checkmark$	$\checkmark$	$\checkmark$	$\checkmark$
1D/2D Code Reading				V IDMax	·	
OCR	$\checkmark$	$\checkmark$	$\checkmark$	$\checkmark$	$\checkmark$	$\checkmark$
Flaw Detection		$\checkmark$	$\checkmark$	$\checkmark$	$\checkmark$	$\checkmark$
Color Verification	$\checkmark$	$\checkmark$	$\checkmark$	$\checkmark$	$\checkmark$	$\checkmark$
Color Identification		$\checkmark$	~	$\checkmark$	$\checkmark$	$\checkmark$
Histogram		$\checkmark$	$\checkmark$	$\checkmark$	$\checkmark$	$\checkmark$
Brightness	$\checkmark$	$\checkmark$	$\checkmark$	$\checkmark$	$\checkmark$	$\checkmark$
Pixel Counting	$\checkmark$	$\checkmark$	$\checkmark$	$\checkmark$	$\checkmark$	$\checkmark$
Contrast	$\checkmark$	$\checkmark$	$\checkmark$	$\checkmark$	$\checkmark$	$\checkmark$
Image Filters	$\checkmark$	$\checkmark$	$\checkmark$	$\checkmark$	$\checkmark$	$\checkmark$

# **3D VISION SYSTEMS**

Whether performing a single profile measurement or scanning an entire surface in 3D, Cognex has the most powerful and robust 3D vision tools. Manufacturers in all industries trust Cognex technology to deliver high accuracy surface feature measurements that go beyond the capabilities of 2D vision technology.

### 3D-A5000 Series

State-of-the-art area scan 3D camera captures high-resolution 3D point cloud images in a fraction of the time of current methods. Using unique 3D imaging technology, it solves challenging assembly verification, in-line metrology, and robotic guidance applications.

3D RESOLUTION












#### DSMax

Fast, high-definition laser displacement sensor for accurate 3D inspections of small, detailed parts. Ideal solution for electronic components which can contain highly reflective or dark features.

3D RESOLUTION FEATURES

30 ESD-Safe








#### DS1000/925B Series

Factory-calibrated displacement sensors perform fast, accurate, high-resolution 3D inspections, measurements, and OCR character reading. Equipped with industry-leading 3D vision tool and delivers results in real-world units.



## **In-Sight Laser Profiler**

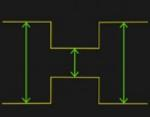
A 3D projection-based measurement sensor used to verify dimensionality for gauging and measurement applications. Set up and deployed in 4 simple steps, it provides accurate and reliable measurements directly on the factory floor.



#### FEATURES







# **3D VISION SYSTEMS SPECIFICATIONS**

## 3D-A5000 Series

	3D-A5120	3D-A5060	3D-A5030	3D-A5005		
3D Technology	3D LightBurst Area Scan					
Clearance Distance (CD)	1000.0 mm (39.4 in)	1000.0 mm (39.4 in) 1400.0 mm (55.1 in) 1465.0 mm (57.7 in)				
Measurement Range (MR)	1000.0 mm (39.4 in)	400.0 mm (15.7 in)	80.0 mm (3.1 in)	12.0 mm (0.5 in)		
Near FOV	900 x 675 mm (35.4 x 26.6 in)	520 x 390 mm (20.1 x 15.4 in)	280 x 210 mm (11.0 x 8.3 in)	60 x 44 mm (2.4 x 1.7 in)		
Far FOV	1760 x 1320 mm (69.3 x 52 in)	645 x 490 mm (25.4 x 19.3 in)	285 x 216 mm (11.2 x 8.5 in)	65 x 46 mm (2.6 x 1.8 in)		
Resolution XY	626–1223 µm	361–454 μm	195–200 µm	42–44 µm		
Resolution Z	414–1656 µm	338–690 µm	178–213 µm	7–8 µm		
Acquisition Time	200 msec					
Protection	IP65					
Software	VisionPro & Cognex Designer					

### DSMax

	DSMax32T
3D Technology	Laser Displacement Sensor
Clearance Distance (CD)	51.4–62.3 mm (2.0–2.5 in)
Measurement Range (MR)	10.9 mm (0.4 in)
Near FOV	30 mm (1.2 in)
Far FOV	31.5 mm (1.2 in)
Resolution XY	14.6–15.4 μm
Resolution Z	2.5–2.8 μm
Acquisition Rate	Up to 18 KHz
Protection	IP67
Software	VisionPro & Cognex Designer

## DS1000/900 Series 3D and In-Sight Laser Profiler

	DS1300	DS1101	DS1050	DS925B	DS910B		
3D Technology	Laser Displacement Sensor						
Clearance Distance (CD)	180 mm (7.1 in) 135 mm (5.3 in) 87 mm (3.4 in) 53.5 mm (2.1 in) 52.5 m						
Measurement Range (MR)	725 mm (28.5 in)	220 mm (8.7 in)	76 mm (3.0 in)	25 mm (1.0 in)	8 mm (0.3 in)		
Near FOV	90 mm (3.5 in)	64 mm (2.5 in)	43 mm (1.7 in)	23.4 mm (1.0 in)	9.4 mm (0.4 in)		
Far FOV	410 mm (16.1 in)	162 mm (6.4 in)	79 mm (3.1 in)	29.1 mm (1.1 in)	10.7 mm (0.4 in)		
Resolution XY	101–457 µm	79–181 µm	59–90 µm	18.3–22.7 µm	7.3–8.4 μm		
Resolution Z	16–265 µm	10–52 µm	4–14 µm	2 µm	1 µm		
Acquisition Rate		Up to 10 kHz	Up to 1.2 KHz				
Protection	IP65						
Software	In-Sight VC Explorer with EasyBuilder, VisionPro & Cognex Designer						

# **VISION SOFTWARE**

Cognex vision software provides the power and flexibility to solve your most challenging machine vision applications in a PC environment. It enables the highest speed applications with the flexibility to choose the camera needed for your vision application. It addition to the programmatic interfaces provided across the vision software products, VisionPro and Cognex Designer make application development easier than ever through their graphical development environments.


#### VisionPro

A powerful development environment to tackle any vision challenge. VisionPro enables the rapid development of sophisticated vision software through its extensive tool prototyping that allow you to visually define and tune your application. VisionPro's seamlessly integrated programming interface enables the deployment of highly-customizable applications on your PC platform.





PatMax Object location



LineMax Line finding



**Blob Analysis** Geometric analysis



### **Cognex Designer**

Cognex Designer combines the power and flexibility of VisionPro with an intuitive graphical interface. Cognex Designer enables developer efficiency by simplifying HMI creation and application integration.

#### **Vision Accessories**

A wide variety of industrial cameras, frame grabbers, and I/O factory communication cards for system flexibility.



# **BUILD YOUR VISION**

## **2D VISION SYSTEMS**

Cognex machine vision systems are unmatched in their ability to inspect, identify and guide parts. They are easy to deploy and provide reliable, repeatable performance for the most challenging applications.

www.cognex.com/machine-vision

## **3D VISION SYSTEMS**

Cognex In-Sight laser profilers and 3D vision systems provide ultimate ease of use, power and flexibility to achieve reliable and accurate measurement results for the most challenging 3D applications.

www.cognex.com/3D-vision-systems

## **VISION SOFTWARE**


Cognex vision software provides industry leading vision technologies, from traditional machine vision to deep learning-based image analysis, to meet any development needs.

www.cognex.com/vision-software

## **BARCODE READERS**

Cognex industrial barcode readers and mobile terminals with patented algorithms provide the highest read rates for 1D, 2D and DPM codes regardless of the barcode symbology, size, quality, printing method or surface.

www.cognex.com/barcodereaders







COONEX









133 340 00

60 24 358

COGNEX

Companies around the world rely on Cognex vision and barcode reading to optimize quality, drive down costs and control traceability.

Corporate Headquarters One Vision Drive Natick, MA 01760 USA

Regional Sales Offices

riegional et					
<b>Americas</b> North America Brazil Mexico	+1 844-999-2469 +55 (11) 2626 7301 +01 800 733 4116	Hungary Ireland Italy Netherlands	+36 800 80291 +44 121 29 65 163 +39 02 3057 8196 +31 207 941 398 +48 717 121 086	Asia China India Japan Korea	+86 21 6208 11 +9120 4014 784 +81 3 5977 540 +82 2 539 9980
<b>Europe</b> Austria Belgium France Germany	+49 721 958 8052 +32 289 370 75 +33 1 7654 9318 +49 721 958 8052	Poland Spain Sweden Switzerland Turkey United Kingdom	+48 717 121 086 +34 93 299 28 14 +46 21 14 55 88 +41 445 788 877 +90 216 900 1696 +44 121 29 65 163	Malaysia Singapore Taiwan Thailand Vietnam	+82 2 539 9980 +6019 916 5532 +65 632 55 700 +886 3 578 006 +66 88 7978924 +84 2444 58335

#### www.cognex.com

© Copyright 2020, Cognex Corporation. All information in this document is subject to change without notice. Cognex, In-Sight, EasyBuilder, PatMax, VisionView, VisionPro, IDMax, 1DMax and PatQuick are registered trademarks of Cognex Corporation. Build Your Vision, ViDi, In-Sight Explorer, PatMax RedLine, Cognex Connect, Cognex Designer, LineMax, OCRMax, QuickBuild, SurfaceFX and 2DMax are trademarks of Cognex Corporation. All other trademarks are the property of their respective owners. Printed in the USA. Lit. No. VG9001-04-2020-EN